## Human CD99 / MIC2 Protein, Llama IgG2b Fc Tag, low Endotoxin (MALS verified)

Catalog # CD9-H5254



## **Synonym**

CD99,HBA71,MIC2,MIC2X,MIC2Y,MSK5X,12E7

#### Source

Human CD99 Protein, Llama IgG2b Fc Tag(CD9-H5254) is expressed from human 293 cells (HEK293). It contains AA Asp 23 - Asp 122 (Accession # AAH02584).

Predicted N-terminus: Asp 23

## **Molecular Characterization**

CD99(Asp 23 - Asp 122) LlamaFc(Glu 1 - Ser 243)
AAH02584 AAX73259.1

This protein carries a llama IgG2b Fc tag at the C-terminus.

The protein has a calculated MW of 37.9 kDa. The protein migrates as 55 kDa when calibrated against <u>Star Ribbon Pre-stained Protein Marker</u> under reducing (R) condition (SDS-PAGE) due to glycosylation.

#### Endotoxin

Less than 0.01 EU per  $\mu g$  by the LAL method / rFC method.

## **Purity**

>95% as determined by SDS-PAGE.

#### **Formulation**

Lyophilized from  $0.22~\mu m$  filtered solution in PBS, pH7.4 with trehalose as protectant.

Contact us for customized product form or formulation.

#### Reconstitution

Please see Certificate of Analysis for specific instructions.

For best performance, we strongly recommend you to follow the reconstitution protocol provided in the CoA.

### **Storage**

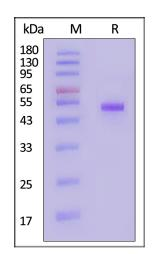
For long term storage, the product should be stored at lyophilized state at -20°C or lower.

Please avoid repeated freeze-thaw cycles.

This product is stable after storage at:

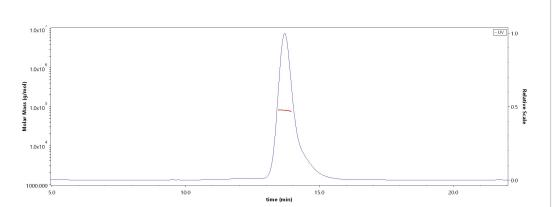
- -20°C to -70°C for 12 months in lyophilized state;
- -70°C for 3 months under sterile conditions after reconstitution.

## **SDS-PAGE**



Human CD99 Protein, Llama IgG2b Fc Tag on SDS-PAGE under reducing (R) condition. The gel was stained with Coomassie Blue. The purity of the protein is greater than 95% (With <u>Star Ribbon Pre-stained Protein Marker</u>).

## **SEC-MALS**



The purity of Human CD99 Protein, Llama IgG2b Fc Tag (Cat. No. CD9-H5254) is more than 85% and the molecular weight of this protein is around 75-90 kDa verified by SEC-MALS.

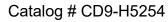
<u>Report</u>

## Background

CD99 antigen is also known as MIC2, single-chain type-1 glycoprotein, HBA71, MIC2X, MIC2Y, MSK5X, 12E7, which belongs to the CD99 family. CD99 / MIC2 is expressed on all leukocytes but highest on thymocytes. Involved in T-cell adhesion processes and in spontaneous rosette formation with erythrocytes. CD99 /



# Human CD99 / MIC2 Protein, Llama IgG2b Fc Tag, low Endotoxin (MALS verified)





MIC2 plays a role in a late step of leukocyte extravasation helping leukocytes to overcome the endothelial basement membrane. CD99 acts at the same site as, but independently of PECAM1. There is also experimental evidence that it binds to cyclophilin A.

